# An Admission Control and Traffic Regulation Mechanism for Infrastructure WiFi networks

Domingo Marrero, Elsa M. Macías, Member, IAENG, and Alvaro Suárez, Member, IAENG\*

Abstract- In a Wireless Fidelity (WiFi) network it is well known that large periods of contention, the intermittent disruptions of the service and limited bandwidth represent a handicap for interactive realtime multimedia applications since they demand high troughput and real time constraints, e.g. Video on Demand (VoD) or Voice over Internet Protocol (VoIP). Nevertheless, it is very common to use WiFi networks as a wireless access networks for multimedia servers allocated in a wired networks (normally in the edge of the fixed kernel network). In this scenario, wireless stations wishing to access to multimedia contents must contend with wireless stations wishing to transmit less priority traffic. Despite the efforts that are being done by different task groups within 802.11 standards to provide Quality of Service (QoS) and to increase the physical data rate, admission control becomes very important to improve the overall system performance.

In this paper, we combine an admission control mechanism and a traffic regulation mechanism. The basic idea of our resultant mechanism is that depending on the requested service, the *Access Point* (*AP*) could deny the network access if the required bandwidth is not guaranteed or on the contrary, the access is granted reducing the rate of the newly associated station or the rate of some current associated ones. Experimental results show that this is a suitable way to distribute the bandwidth among the associated wireless stations.

*Index Terms*— WiFi networks, admission control, traffic regulation, limited bandwidth.

#### I. INTRODUCTION

The maximum *Physical Level (PHY)* data rate targeted by the 802.11g is 54 Mbps [1] [2]. This is a theoretical data rate since actual data throughput will vary because of network conditions and environmental factors. Some studies show that with

<sup>\*</sup> This work was supported in part by the Spanish CICYT (MEC) and European Research Development Fund (FEDER) under Grant TSI2005-07764-C02-01, and FEDER and The Canaries Regional Education under contract PI042004/164.

Domino Marrero is with GAC (Grupo de Arquitectura y Concurrencia), Departamento de Ingeniería Telemática, Universidad de Las Palmas de G. C., Campus Universitario de Tafira, 35017 Las Palmas de G.C., SPAIN. (phone: 34 9 28 451250; fax: 34 9 28 451380; e-mail: dmarrero@dit.ulpgc.es).

Elsa Macias, is with GAC (Grupo de Arquitectura y Concurrencia), Departamento de Ingeniería Telemática, Universidad de Las Palmas de G. C., Campus Universitario de Tafira, 35017 Las Palmas de G.C., SPAIN. (e-mail: emacias@dit.ulpgc.es).

Alvaro Suarez, is with GAC (Grupo de Arquitectura y Concurrencia), Departamento de Ingeniería Telemática, Universidad de Las Palmas de G. C., Campus Universitario de Tafira, 35017 Las Palmas de G.C., SPAIN. (e-mail: asuarez@dit.ulpgc.es). International Electric and Electronic Engineers (IEEE) 802.11b [3] users will get between 4 and 5.5 Mbps. IEEE 802.11a/g users can expect about 25 Mbps [4][5]. Some vendors offer products with higher data rate [6] that are not interoperable (only work at that rate for products from the same family under the same vendor). The IEEE 802.11n [7] promises improvements in order to provide high throughput (more than 100 Mbps). This new standard will use *Multiple-Input Multiple-Output (MIMO)* technology that provides higher speeds at a greater distance. With this improvement it is expected that applications that demand higher throughput, such as video, will increase their performances. At present this standard is used commercially in certain proprietary kind of *set-top-boxes* [8] to forward TeleVision (TV) signal from this set to the PC or TV set, although this standard is not yet ratified.

The Medium Access Control (MAC) for the above standards is usually a fairness contention based algorithm. Therefore, wireless stations have the same opportunity to transmit data. Nevertheless, this approach is not optimal either for applications with real time constraints or with high throughput. Since this approach is not optimal for priority traffic, e.g. transport of voice, audio and video, video conferencing, media stream distribution and so on, the IEEE 802.11e work group [9] is improving the IEEE 802.11 MAC to manage Quality of Service (QoS), provide classes of service, and enhanced security and authentication mechanisms. Besides, task group 802.11r [10] is devoted to support real time constraints imposed by such applications and the purpose of 802.11k [11] standard is to define radio resource measurement enhancements (e.g. the wireless station will be able to select the best access point according to the received quality of signal). These enhancements, in combination with improvements in PHY capabilities from IEEE 802.11a/g/n, will increase overall system performance.

Apart from using a higher PHY data rate, a MAC that manages QoS or any other improvement currently being developed and previously referenced, we think that providing different throughputs depending on the application will even improve the overall system performance. For example, consider two stations contending to send data coming from a video streaming session and another from a *File Transfer Protocol (FTP)* service respectively. It is expected that the MAC solves this contention giving the opportunity to transmit to the first station most of the time, either IEEE 802.11e is used, or another reviewed standard is used. Whatever kind of MAC is used, when the second station gains the channel, it would be desirable that the PHY channel were available as soon as possible. For doing that, the data coming from FTP service must be sent at the maximum available PHY data rate and the amount of data that the application passes to the MAC algorithm should be regulated to be minor than the video streaming data rate.

More precisely, if the real available bandwidth in an IEEE 802.11a/g network were 25 Mbps, and the access to the channel were fair, the wireless station with priority traffic could fix, as a first approach, 18.75 Mbps as the data rate (the 75% of the capacity) and the other station will fix the data rate at 6.25 Mbps for the FTP application (the remaining 25%). That is to say, regulating the rate on the wireless stations will improve the overall system performance since the FTP traffic does not need high throughput and reducing the MAC data rate for the FTP application will not penalize the user experience. Obviously, the optimal data rate will be dynamically recalculated according to network changes. For example suppose two stations contending to send data coming from a VoIP application and from a FTP application. If we fix once the data rate for both applications, this approach will behave poorly if most of the time the speakers were in silent since most of the available bandwidth is reserved for the VoIP application. For that reason, the data rate control should be dynamic, that is to say, it should be recalculated taking into account the associated stations and type of traffic they generate.

At present there are solutions aimed at solving the problems derived from the limited wireless bandwidth. In [12] is presented a solution to extend the reservation based end-to-end QoS for WiFi networks. Others solutions pretend to modify the current MAC distributing the access among the participating stations into time slots or different frequencies. Obviously, this solution is not compliant with the standard. There are other solutions to regulate the bandwidth from the wired network [13] or from the AP. In this case, the wireless station could reduce the overall system performance if the throughput of its applications were high.

We have implemented a solution that consists of an admission control in the AP and a traffic regulation mechanism on source, i.e. on the wireless station. Briefly, the AP allows or denies the access to a newly wireless station depending on the type of traffic that the station will generate and the wireless channel state in terms of the available wireless bandwidth. The associated wireless stations will dynamically readjust its MAC data rate according to the information provided by the AP. This information is sniffed from the AP due to its strategic location in the infrastructure network. The main benefit of our approach is that it is more efficient to manage the wireless bandwidth in comparison with other solutions based solely on admission control.

The rest of the paper is organized as follows. Section 2 is devoted to present our proposed software solution. In section 3 is presented some preliminary experimental results. Finally, we summarize our conclusions and present directions for further research.

## II. ADMISSION CONTROL AND TRAFFIC REGULATION MECHANISM

The mechanism we propose is basically composed by two different entities: The manager allocated in the AP and the agents allocated in the wireless stations.

In Fig. 1 we show a graphic representation of the overall software we propose. It basically consists of the following elements:

- When an incoming wireless station enters the coverage area of the AP, the user must request to a standard *Web Server*, via a standard *Web Browser*, some basic parameters in order to be authorized to communicate. Basically, once the wireless station is associated its user must specify the type of traffic that it will generate after the association process. This information is sent via the user interface.
- A Manager/Agent based model to set up dynamically the traffic rate for all the associated wireless stations. The only manager runs on the AP (we suppose that the AP is programmable, in other case we can arrange a PC with a Wireless Network Card Interface (WNIC) and Fixed NIC (FNIC) in charge to interconnect both networks). There are as many agents as wireless stations and therefore one agent running on each wireless station (Fig. 2). The manager and each agent communicate themselves via the control interface sending messages that contain useful information for our mechanism such as the data rate the agent must set up at any time.
- A *Sniffer* daemon to monitor the communications using the *libpcap* library [14]. In particular, the gathered information includes the number of packets injected into the wireless network during the last second and the last 5 seconds, and the average latency among packets during the last second and the last 5 seconds. This information is used by the manager to set up the data rate for each station, including the newly associated wireless ones.

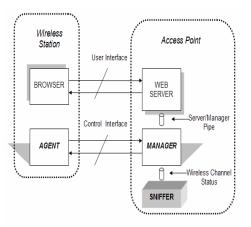


Fig. 1. Software architecture.

The sniffer also monitors the ports used for each wireless station and the stations transmitting, blocking the communications coming from associated stations that use ports not allowed (e.g. stations doing ping can flood the network if the AP forwards the *Internet Control Message* 

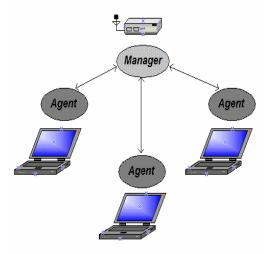


Fig. 2. Manager/Agent based model.

*Protocol (ICMP)* messages), or stations not associated to the AP but sending data in the same radio channel than the infrastructure network or in a different one overlapped with that channel (there are only three non-overlapped radio channels in IEEE 802.11b/g networks). With this last consideration, the AP is also aware of the presence of stations that can reduce the overall performance of the system since their communications collide with the communications of the wireless stations associated to the network.

Fig. 3 shows the different steps since a wireless station requests the association until its request is allowed or denied by the AP.

As it is shown in Fig. 3, the different steps are the following:

- 1. The web browser of the user connects with the web server. The response of the web server, a window that appears in the browser, requests the user to type the username, password and the selection of the type of service (Fig. 4). In our implementation, the user can select one of the following applications: peer to peer, FTP, telnet, *Secure Shell (SSH)*, chat, *Real Time Streaming Protocol (RTSP)* and *Real Time Protocol (RTP)/Real Time Control Protocol (RTCP)*.
- 2. The above identification values typed by the user are checked by the web server to be well formed and be semantically correct.
- 3. The server will deny the access if the username or password are not valid.
- 4. On the contrary, the server conveys the manager the type of service requested by the new wireless station.

- 5. The manager consults the state of the channel to the sniffer.
- 6. The sniffer returns the requested information, and the manager decides if the requested service can be guaranteed or by the contrary, some type of traffic regulation should be applied for the new wireless station or for the current stations in the network. For example, if the chosen service is one of higher priority in comparison with the type of traffic that is being transmitted by the current wireless stations, then the data rate for these stations will be reduced.

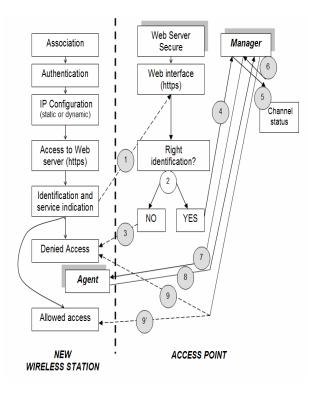
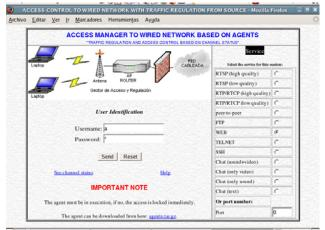


Fig. 3. Steps to regulate the traffic for a new wireless station.



🔹 剩 🛛 🖬 root@portatil:-/ac... 📲 root@portatil:-/ac... 📳 root@portatil:-/ac... 😰 ACCESS CONTR... 💯 🖞 🧰 🔸

Fig. 4. User interface.

This will be communicated by the manager to each agent using special control packets of our mechanism.

- 7. The manager sends the data rate that the agent must pass to the MAC level.
- 8. The agent replies accepting or not the imposed data rate.
- 9. If the agent does not respond, the manager will block the access to the wireless station specifying this fact through the Web browser to the user.
- 9'. On the contrary, the access will be allowed only for the requested service.

Once the wireless station starts the data communication, the manager regularly will check that the agent is running and that the imposed data rate for the chosen service is carried out. If not, then the data communications are not forwarded by the AP.

The agent sets up the MAC data rate for its station using the *Traffic Control* functions [15] implemented for Linux operating system that allow defining different types of policy, traffic classification, rates regulation and so on. In our preliminary version, we have used only *Token Bucket Filter* (*TBF*) [15] to restrict the MAC data rate.

In order to calculate the optimal data rate for each station, it is necessary to know the wireless bandwidth available. As we stated in the introduction, it will be minor than the theoretical PHY data rate defined by the standard. We use *iperf* [16] application to obtain this value. Let us note that the bandwidth we calculate is estimated since network conditions and environmental factors can reduce the real value. Once the manager has obtained this value (we termed it as B), B will be split among the current stations. As a first approach, we propose the following bandwidth distribution: B/3 is distributed among the stations with non priority traffic and the remaining, i.e. 2B/3, is distributed equally among the stations with priority traffic. Of course this approach is not optimal and therefore other values and dynamic distribution techniques must be considered in future. On the other hand, B should be recalculated periodically.

The control packets exchanged among the manager and the agents are listed next:

- *Test packet* sent periodically by the manger to detect if the agents are or not running. For doing that, the manager sends a test packet to each agent and waits for the reply. Just in case one reply does not reach the manager, then the communication flows coming from that station are blocked, i.e. they are not forwarded to its destination by the AP.
- *Information request packet* sent by the manager to request information to the agent about its lost packets, received quality of signal and so on. This information is useful to set up or modify the data rate of the wireless station.
- *Scanning request packet* sent by the manager to ask the agent for the wireless networks it views.
- *Speed updating packet* sent by the manger to each agent to set up the initial data rate (e.g. for a new

incoming station) and an increase or decrease in speed because of network changes.

The overhead introduced by the control packets is minimum since the packet size is small and *User Datagram Protocol* (*UDP*) is used as the transport protocol. There is a configuration file to initialize the different parameters of these packets, e.g. test packet is sent every 15 seconds by default but the injection time can be modified via the configuration file.

#### III. PRELIMINARY EXPERIMENTAL RESULTS

The hardware architecture we used to test our software is presented in Fig. 5. Instead of using a conventional AP, we decided to use a *Personal Computer (PC)* that behaves as a router to the wired network with the operating system Linux and two NIC: an *Ethernet* NIC for the connection with the wired network and an IEEE 802.11b/g NIC for the wireless network. Using a Linux router has several advantages for our aims: open source (kernel and applications), support for database to register our users, management of forwarding, filtering and masquerading (iptables [17]), web server secure: *Hiper Text Transfer Protocol Secure (HTTPS)* and Traffic Control functions.

Table 1 shows the technical characteristics of the two wired stations (PC), the two wireless stations (portable computers), the PC that implements the router and the hub used in our equipment. We deliberately used low performance PC and portable computers (except one) because, in general, *Personal Digital Assistants (PDA)* and mobile phones with WiFi have also low performance hardware. In this way we can obtain relative results that can be used with these kinds of wireless stations. The system is configured in ad hoc mode. Nevertheless, our software will work at the same manner as for an infrastructure network.

Firstly, we evaluated the real available wireless bandwidth. We obtained an average value of 5 Mbps.

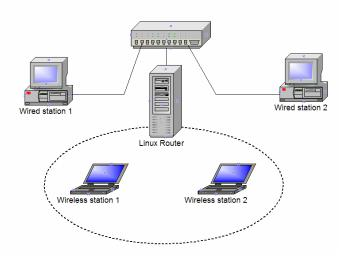


Fig. 5. Test-bed architecture.

Secondly, we introduced traffic from the wireless station 1 to the wired station 1 using iperf application. The wireless station 1 acts as the iperf client and the latter as the server. We repeated the experiment with the wireless station 2 and the wired station 2. The aim of this experiment is to calculate the maximum rate we obtain when there is only one communication in the network coming from wireless station 1 or wireless station 2 respectively.

Table 2 summarizes the results: the second column shows the data rate and the third column is the quantity of transmitted information.

The differences obtained for both experiments are due to the different WNIC used for both tests (the wireless station 1 used a IEEE 802.11b WNIC and the other a IEEE 802.11g one).

Next, we repeated the experiment considering both wireless stations transmitting. As a result the rates are reduced for both stations due to PHY channel competition between the two stations and no traffic regulation as it is shown in Table 3. Let us note that the rate and the quantity of information for wireless station 1 are now reduced by a factor of 2 approximated. For wireless station 2 this factor is approximately 1,4.

To evaluate our traffic regulation mechanism, the manager forced the wireless station 1 to set up its data rate at 125 kbps. In this experiment, the regulation is not applied to the wireless station 2 to mimic that this station has higher priority traffic. The results are shown in Table 4. As it is shown, with the regulation, the wireless station 2 can transmit at a higher data rate and it runs at very close to the maximum data rate shown in Table 2.

The last experiment consisted of testing the effects of injecting FTP traffic from wireless station 2 to wired station 2 (traffic not priority), and RTSP/RTP traffic from wireless station 1 to wired station 1 (priority traffic). We made the experiments twice: the former without traffic regulation mechanism, and the latter with it. To transmit the *Moving Picture Expert Group 4 (MPEG4)* video with 2.992 KB size and 17 seconds duration (25 frames per second), we used VideoLAN [18] as player and also as server. With both tests, we were concerned about the user experience.

Table 1. Technical characteristics of the hardware of the experimental platform.

Station / hub	Hardware	NIC
Wired station 1	PC, Pentium III	Ethernet /Fast
(Linux Fedora	1Ghz, 512K	Ethernet
Core 3 operating	$RAM^{1}$	10/100BaseT
system)		
Wired station 2	PC, Pentium II,	Ethernet /Fast
(Linux Fedora	400Mhz, 128M	Ethernet
Core 2)	RAM	10/100BaseT
Wireless station 1	Pentium III	$PCMCIA^2$
	1Ghz, 256M	Compaq <sup>3</sup> IEEE
	RAM	802.11b
Wireless station 2	Pentium IV	PCMCIA Dlink <sup>4</sup>
	3Ghz, 1G	IEEE 802.11b/g
	RAM	
Linux router	PC, Pentium II	PCMCIA

(Fedora Core III)	400Mhz, 196M	Compaq	IEEE
	RAM	802.11b	
Hub	Genius 8 Ports	Ethernet	/Fast
		Ethernet	10/100
		Mbps	

<sup>1</sup> RAM stands for Ramdom Access Memory, <sup>2</sup> PCMCIA stands for Personal Computer Memory Card International Association. <sup>3</sup> Compaq is a registered company. <sup>4</sup> DLink is a registered company.

Table 2. Maximum rate for isolated communications between one source (wireless station 1 or 2) and one destination (wired station 1 or 2).

Source ->Destination	Rate	Information
	3.89 Mbps	4.71 Mbytes
Wireless station	3.95 Mbps	4.74 Mbytes
$1 \rightarrow Wired station 1$	3.95 Mbps	4.73 Mbytes
	3.94 Mbps	4.70 Mbytes
	3.93 Mbps	4.70 Mbytes
	3.95 Mbps	4.70 Mbytes
Wireless station $2 \rightarrow$	5.44 Mbps	6.52 Mbytes
Wired station 2	5.48 Mbps	6.58 Mbytes
	5.44 Mbps	6.52 Mbytes
	5.47 Mbps	6.58 Mbytes
	5.47 Mbps	6.55 Mbytes

Table 3. Maximum rate for communications between two sources (wireless station 1 and 2) and two destinations (wired station 1 and 2).

Source <del>&gt;</del> Destination	Rate	Information
	1.73 Mbps	2.08 Mbytes
Wireless station 1	1.75 Mbps	2.11 Mbytes
$\rightarrow$ Wired station 1	1.73 Mbps	2.08 Mbytes
Wireless station 2	3.66 Mbps	4.39 Mbytes
$\rightarrow$ -Wired station 2	3.69 Mbps	4.44 Mbytes
	3.68 Mbps	4.43 Mbytes

Table 4. Maximum rate with our traffic regulation mechanism for communications between two sources (wireless station 1 and 2) and two destinations (wired station 1 and 2).

Source <del>&gt;</del> Destination	Rate	Information
	125 Kbps	168 Kbytes
Wireless station 1	125 Kbps	168 Kbytes
$\rightarrow$ Wired station 1	125 Kbps	168 Kbytes
	125 Kbps	168 Kbytes
	125 Kbps	168 Kbytes
Wireless station 2	5.27 Mbps	6.32 Mbytes
$\rightarrow$ Wired station 2	5.24 Mbps	6.28 Mbytes
	5.26 Mbps	6.30 Mbytes
	5.31 Mbps	6.38 Mbytes
	5.27 Mbps	6.33 Mbytes

When no traffic regulation was made for the FTP traffic, many video frames were lost and as result, the user experimented intermittent playback, pixellation and appreciable jumps. For example, in Fig. 6 it is shown two consecutive video sequences (on the left the one captured during the third second of the playback and on the right the one corresponding to the second, i.e. one second later).



Fig. 6. A big jump during the playback.

As it is shown there is a noticeable jump during the playback at the client side since one part of the route made by the racing car is not shown to the user because of 25 frames were lost between the two consecutive sequences. On the contrary, when traffic regulation was applied, the reproduction quality improved a lot and we do not experiment the negative experience above described.

### IV. CONCLUSIONS AND FUTURE WORK

It is well known that the characteristics of the traffic for real time interactive multimedia applications are very different from the traditional data traffic since the latter usually obtains good performance with a best effort service. In this paper we were concerned with the limited real bandwidth in WiFi networks when wireless stations wishing to access to multimedia contents must contend with wireless stations wishing to transmit traffic with lower constraints. We proposed an admission control mechanism in the AP and a traffic regulation technique via a manager/agent model among the AP and the wireless stations. Our traffic regulation technique does not add a high overhead to the wireless network because we used UDP and the size packets is small. We evaluated the user experience during a video playback with and without our mechanism and we concluded that regulating the traffic of services with low priority it benefited the application with higher priority (the RTSP/RTP traffic).

Many things remain to be done. We are thinking in developing a dynamic distribution technique for the bandwidth instead of being fixed to B/3 for the not priority traffic and 2B/3 for the priority one, as we mentioned in section 2. On the other hand, the manager/agent model could be extended to consider agents in the wired network. With this approach, the source could be also in the wired network so under this scenario it is suitable to apply our traffic regulation mechanism. Finally, we are planning to consider a station with more than one type of traffic to transmit. In this case, the manager must fix different data rates for this station.

An important design element of our technique that must be improved is that any station can flood the PHY wireless channel in which the AP is transmitting. A wireless station also can interfere trying to transmit although the AP limits its bandwidth. If a lot of wireless stations does this, a poor performance can be obtained. We think that it can be solved extending the number of elements of our software architecture. We can include a new element in the AP that will be in charge of detecting stations interfering in one particular channel. The AP then changes its channel to other non-overlapped one, but before doing it, it warms to particular agents to do it also. These agents are the only ones that are authorized to transmit, with the before assigned priority. The manager also informs the agents that are not authorized to change to the new channel, that the AP is communicating in the old channel. In this simple way the AP is not disturbed by the wireless stations that are not authorized to transmit.

#### REFERENCES

- IEEE 802.11a-1999 (8802-11:1999/Amd 1:2000(E)), IEEE Standard for [1] Information technology-Telecommunications and information exchange between systems-Local and metropolitan area -Specific requirements-Part 11: Wireless LAN Medium networks-Control (MAC) and Physical Layer (PHY) Access specifications-Amendment 1: High-speed Physical Layer in the 5 GHz band.
- [2] IEEE 802.11g-2003 IEEE Standard for Information technology—Telecommunications and information exchange between systems—Local and metropolitan area networks—Specific requirements—Part 11: Wireless LAN Medium Access Control (MAC) and Physical Layer (PHY) specifications—Amendment 4: Further Higher-Speed Physical Layer Extension in the 2.4 GHz Band.
- [3] IEEE 802.11b-1999 Supplement to IEEE 802.11-1999,Wireless LAN MAC and PHY specifications: Higher speed Physical Layer (PHY) extension in the 2.4 GHz band.
- [4] Jangeun Jun, Pushkin Peddabachagari, Mihail Sichitiu, "Theoretical Maximun Throughput of IEEE 802.11 and its Applications", *IEEE International Symposium on Network Computing and Applications* (NCA), 2003, pp. 249-256.
- [5] D. Marrero, A. Suárez, E. M. Macías, "Dynamic Interconnection of Ad-hoc Nodes Based on the Type of Service to be Accessed", *International Conference on Wireless Networks (ICWN)*, June 2005, pp. 539-545.
- [6] D-Link Homepage, Available: http://www.dlink.com/
- [7] PIEEE 802.11N (D2) Draft STANDARD for Information Technology-Telecommunications and information exchange between systems-Local and metropolitan area networks-Specific requirements-Part 11: Wireless LAN Medium Access Control (MAC) and Physical Layer (PHY) specifications: Amendment : Enhancements for Higher Throughput.
- [8] AppleTV, Technical specification, Available: www.apple.com/appletv/specs.html.
- [9] IEEE 802.11e-2005, IEEE Standard for Information technology—Telecommunications and information exchange between systems—Local and metropolitan area networks—Specific requirements Part 11: Wireless LAN Medium Access Control (MAC) and Physical Layer (PHY) specifications: Amendment 8: Medium Access Control (MAC) Quality of Service Enhancements.
- [10] P802.11r/D78.0. Draft Standard for Information technology—Telecommunications and information exchange between systems—Local and metropolitan area networks—Specific requirements—Part 11: Wireless LAN Medium Access Control (MAC) and Physical Layer (PHY) specifications--Amendment 2: Fast BSS Transition.
- [11] P802.11k/D9.0, Sep 07. Draft Standard for Information technology—Telecommunications and information exchange between systems—Local and metropolitan area networks—Specific requirements—Part 11: Wireless LAN Medium Access Control (MAC)

and Physical Layer (PHY) specifications--Amendment 1: Radio Resource Measurement of Wireless LAN's.

- [12] CSWL: Extending End-to-End QoS to WiFi based WLAN, Available: http://www.cswl.com/whitepapers/qos-wireless-lan.html.
- [13] Eduna, Available: http://www.e-duna.com/.
- [14] Programming with pcap, Available: http://www.tcpdump.org/pcap.htm.
- [15] Linux Advanced Routing & Traffic Control, Available: www.lartc.org, http://tcng.sourceforge.net/.
- [16] NLANR/DAST: Iperf 1.7.0 The TCP/UDP Bandwidth Measurement Tool, Available: <u>http://dast.nlanr.net/Projects/Iperf/</u>.
- [17] Netfilter/Iptables Project Homepage, Available: http://www.netfilter.org/
- [18] VideoLAN Free Software and Open Source Video Streaming Solution for Every OS!, Available: www.videolan.org.